

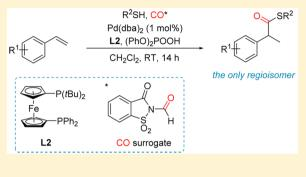
# **Regioselective Thiocarbonylation of Vinyl Arenes**

Vera Hirschbeck, Paul H. Gehrtz, and Ivana Fleischer\*

Institute of Organic Chemistry, University of Regensburg, Universitätsstraße 31, D-93053 Regensburg, Germany

## **Supporting Information**

**ABSTRACT:** A palladium-catalyzed thiocarbonylation of styrene derivatives is reported for the first time. The combination of thiols as nucleophiles and a bidentate ligand ensures a unique reaction outcome with high regioselectivity toward the more valuable branched isomer and new reactivity. The ambient reaction conditions (temperature, catalyst loading) and the use of a CO surrogate render this transformation a useful method for the synthesis of thioesters from available feedstock. Various functional groups on arene and thiol substituents are tolerated by the system. Notably, challenging *ortho*-substituted styrenes are converted with unprecedentedly high regioselectivity.



## INTRODUCTION

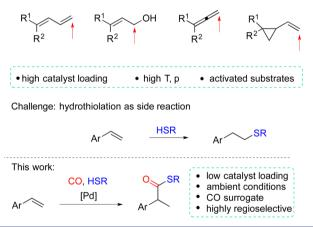
Thioesters constitute a compound class with immense biological importance, and they are also of considerable interest for synthetic organic chemists. They are less stabilized by mesomeric effects than alcohol-derived esters due to poorer orbital overlap and are therefore often found as intermediates in biochemical processes, when an activated acyl functionality is needed, e.g., in transfer reactions assisted by coenzyme A.<sup>1</sup> Their properties also render them expedient intermediates in numerous synthetic applications, such as the formation of esters,<sup>2</sup> amides,<sup>3</sup> and aldehydes<sup>4</sup> as well as the synthesis of ketones via transition-metal-catalyzed cross-coupling reactions.<sup>4,5</sup>

Many different methods are available to synthesize thioesters, but the most common one is acylation of thiols by using a carboxylic acid, acid anhydride, or chloride as the acyl source in the presence of an activating reagent.<sup>6</sup> Another approach was reported by Lee and co-workers,<sup>7</sup> who described a copper-catalyzed reaction between aldehydes and thiols using a peroxide as an oxidant. Furthermore, the thiocarbonylation of aryl halides was intensively investigated.<sup>3,8</sup> However, some of these reactions often proceed under harsh reaction conditions or suffer from low atom economy, and the substrates are not readily available or already possess functional groups with a high oxidation state at the carbon atom.

In comparison, the thiocarbonylation of alkenes—also referred to as hydrothioesterification—represents a highly atom- and waste-economic method for accessing thioesters. Moreover, it allows for the synthesis of complex and reactive molecules from easily available starting materials in a single step. The investigations of this transformation, conducted mainly by Alper and co-workers, focused predominantly on the thiocarbonylation of conjugated dienes,<sup>9</sup> allylic alcohols,<sup>10</sup> allenes,<sup>11</sup> and vinylcyclopropanes<sup>12</sup> (Scheme 1). All of these reactions proceed with high catalyst loading (3–5 mol%) and elevated temperatures (100–110  $^{\circ}$ C) and pressures (27 bar)

Scheme 1. Thiocarbonylation of Double Bonds: Previously Reported Substrates and Our New Development

Literature: Substrates for thiocarbonylation:



and cannot be applied to other types of double-bond-containing compounds. To the best of our knowledge, simple alkenes were used as substrates only in few examples in patents from Drent<sup>13</sup> and Foley.<sup>14</sup>

Thiols are prone to oxidation, readily forming the corresponding disulfides, and they are also widely regarded as catalyst poisons for late transition metals, with their strong M–S bonding rationalized through a hard/soft acid/base (HSAB) soft–soft interaction.<sup>15</sup> Possibly, these preconceptions and the competing hydrothiolation reaction might have hindered progress in this area, although metal-catalyzed cross-couplings with thiols are known.<sup>16</sup> Herein, we report the first chemoselective palladium-catalyzed thiocarbonylation of styrenes, which is carried out under mild reaction conditions (room

Received: October 21, 2016 Published: November 30, 2016

## Journal of the American Chemical Society

temperature, low pressure, or CO surrogate) and in a highly regioselective fashion (Scheme 1). Careful adjustment of the catalyst system and reaction conditions led to a successful suppression of the side reaction.

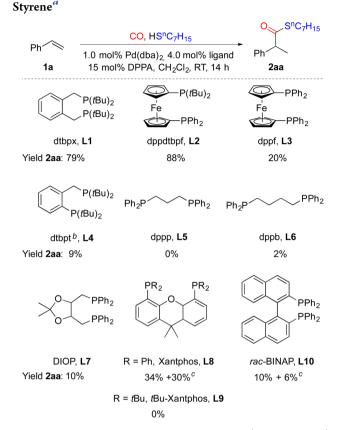
# RESULTS AND DISCUSSION

Recently, we developed a method<sup>17</sup> for the alkoxycarbonylation of  $ole fins^{18}$  under mild conditions using a Pd(0) precatalyst, a bidentate phosphine ligand, and a recyclable CO surrogate (Nformylsaccharin), which enables a convenient and safe reaction setup in two-chamber pressure tubes developed by Skrydstrup.<sup>19</sup> The originally envisioned direct transfer of the methodology to thiocarbonylation was not possible. Initially, we struggled with problems of reproducibility and low yields. Additionally, we observed the formation of linear thioethers from styrenes, which were found to stem from the oxygenmediated thiol-ene (or hydrothiolation) reaction.<sup>20</sup> Fortunately, by thoroughly purifying all of the reaction components prior to use, we were able to prevent this side reaction. The initial screening of the ligands was performed using styrene (1a) and *n*-heptanethiol as model substrates and  $Pd(dba)_2$  (dba = dibenzylideneacetone) and diphenylphosphoric acid (DPPA) as the catalyst system (Scheme 2). The screening was carried out in an autoclave under 2.5 bar CO atmosphere in order to ensure equal reaction conditions for all ligands.

The known successful carbonylation ligand L1 also showed a promising result in the thiocarbonylation, affording exclusively the branched thioester 2aa in 79% yield (NMR). However, an improved yield was obtained using ligand L2, which was known from a detailed study by Holzapfel and Bredenkamp on ligand effects in the methoxycarbonylation of medium-chain alkenes, where the electronically differentiated L2 was shown to outperform L1.<sup>21</sup> Those authors reasoned that such ligands might accelerate the final alcoholysis step in alkoxycarbonylation, which also emerges from several studies concerning ethene methoxycarbonylation by Pringle.<sup>22</sup> Another advantage of L2 is its straightforward synthesis<sup>23</sup> and lower price per mole.

To examine the effects of steric and electronic differentiation of L2 on catalytic activity, we also tested the symmetrical ferrocene derivative L3, which showed a significantly reduced activity. We speculated that electronic differentiation might be the key to activate catalysts; however, the desmethylene analogue of L1, the known carbonylation ligand L4,<sup>22a,24</sup> provided the product in low yield. Additionally, also the comparatively electron-poor bidentate ligands L5–L7 exhibited no or low activity. The typical carbonylation ligands L8 and L10 were active but not in a regioselective fashion. Interestingly, no product was obtained employing the sterically more demanding *t*Bu-Xantphos (L9).<sup>25</sup>

Using the same model substrates and ligand L2, the influence of Pd source and acid co-catalyst was investigated (Table 1). First, several palladium precursors were tested. Among the Pd(II) sources, only Pd(acac)<sub>2</sub> (Table 1, entry 4; acac = acetylacetonate) was able to catalyze the reaction, albeit in moderate yield. The best yield was achieved with Pd(dba)<sub>2</sub> as a catalyst precursor (Table 1, entry 5), affording **2aa** in 88% yield. In contrast to our previous studies on the alkoxycarbonylation, the acid screening showed no difference in activity between diphenylphosphoric, 1,1'-diphenylphosphoric, *p*-toluenesulfonic, and methanesulfonic acids, with yields around 90% (Table 1, entries 5-7 and 9), whereas trifluoroacetic acid (TFA) and benzoic acid showed poor yields (Table 1, entries 8



Scheme 2. Ligand Screening for the Thiocarbonylation of

<sup>a</sup>The reaction was carried out in the autoclave (2.5 bar of CO). Reaction vessel: styrene (115  $\mu$ L, 1.0 mmol, 1 M solution), 1 mol%  $Pd(dba)_2$  (5.8 mg, 10  $\mu$ mol), 4 mol% ligand (40  $\mu$ mol), 15 mol% DPPA (38 mg, 150 µmol), HeptSH (210 µL, 177 mg, 1.3 mmol), 790  $\mu$ L CH<sub>2</sub>Cl<sub>2</sub>, RT, 14 h. Yields were determined by quant. NMR spectroscopy. <sup>b</sup>0.5 mmol. <sup>c</sup>Linear thioester, determined by quant. GC-FID. Ligand abbreviations: dtpbx, L1 = 1,2-bis(di-tert-butylphosphinomethyl)benzene; dppdtbpf, L2 = 1-diphenylphosphino-1'-(di-tertbutylphosphino)ferrocene; dppf, L3 = 1,1'-bis(diphenylphosphino)ferrocene; dtbpt, L4 = di-tert-butyl( 2-(di-tert-butylphosphanyl)benzyl)phosphane; dppp, L5 = 1,3-bis(diphenylphosphino)propane; dppb, L6 = 1,4-bis(diphenylphosphino)butane; rac-DIOP, L7 = $(\pm)$ -2,3-O-isopropylidene-2,3-dihydroxy-1,4-bis(diphenylphosphino)butane; Xantphos, L8 = 4,5-bis(diphenylphosphino)-9,9-dimethylxanthene; tBu-Xantphos, L9 = 4,5-bis(di-tert-butylphosphino)-9,9dimethylxanthene; and *rac*-BINAP, L10 =  $(\pm)$ -2,2'-bis(diphenylphosphino)-1,1'-binaphthalene.

and 10). The moderately acidic DPPA was chosen as additive for substrate screening, in order to be able to employ substrates containing labile functional groups.

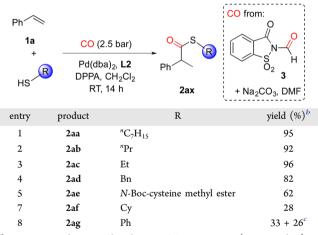
The substrate scope was evaluated under the optimized conditions in glass pressure tubes by using *N*-formylsaccharin (3) as a CO surrogate, in order to liberate 2.5 bar CO by treatment with a base in DMF at room temperature (Table 2).<sup>26</sup> First, different thiols were tested using Pd(dba)<sub>2</sub>, DPPA and L2 as the catalyst system in the carbonylation of styrene. All linear aliphatic thiols furnished high yields of the branched products 2aa-2ac (>90%, Table 2, entries 1-3). Notably, we repeated the reaction of styrene and *n*-heptylthiol at 5 mmol scale and obtained the product 2aa in quantitative yield and with excellent regioselectivity. The use of benzylthiol also resulted in product formation in a good yield of 82% (Table 2, entry 4). A good yield of product 2ae was obtained when

Table 1. Catalyst and Acid Screening for theThiocarbonylation of Styrene $^{a}$ 

|       | Ph A              | CO, HS <sup>n</sup> C <sub>7</sub> H <sub>15</sub><br>1.0 mol% [Pd]<br>4.0 mol% L2<br>15 mol% acid<br>CH <sub>2</sub> Cl <sub>2</sub> , RT, 14 h |                           | Ph<br>2aa |                                      |
|-------|-------------------|--|---------------------------|-----------|--------------------------------------|
| entry | [Pd]              | acid   | pK <sub>a</sub><br>(DMSO) | $(\%)^b$  | yield <b>2aa</b><br>(%) <sup>b</sup> |
| 1     | PdCl <sub>2</sub> | DPPA   | 3.9                       | 21        | 0                                    |
| 2     | $Pd(OAc)_2$       | DPPA   | 3.9                       | 18        | 0                                    |
| 3     | $Pd(PPh_3)_4$     | DPPA   | 3.9                       | 32        | 24                                   |
| 4     | $Pd(acac)_2$      | DPPA   | 3.9                       | 74        | 53                                   |
| 5     | $Pd(dba)_2$       | DPPA   | 3.9                       | 94        | 88                                   |
| 6     | $Pd(dba)_2$       | MsOH   | 1.6                       | 100       | 91                                   |
| 7     | $Pd(dba)_2$       | BNPA   | 3.4                       | 81        | 81                                   |
| 8     | $Pd(dba)_2$       | TFA  | 3.5                       | 55        | 11                                   |
| 9     | $Pd(dba)_2$       | рТsOH  | 7.1                       | 100       | 89                                   |
| 10    | $Pd(dba)_2$       | PhCOOH   | 11.1                      | 23        | 4                                    |

<sup>*a*</sup>The reaction was carried out in the autoclave (2.5 bar of CO). Reaction vessel: styrene (115  $\mu$ L, 1.0 mmol, 1 M solution), 1 mol% [Pd] (10  $\mu$ mol), L2 (21 mg, 40  $\mu$ mol), 15 mol% acid (150  $\mu$ mol), HeptSH (210  $\mu$ L, 177 mg, 1.3 mmol), 790  $\mu$ L CH<sub>2</sub>Cl<sub>2</sub>, RT, 14 h. <sup>*b*</sup>Determined by quant. NMR spectroscopy. Acid abbreviations: DPPA = diphenylphosphoric acid; MsOH = methanesulfonic acid; BNPA = 1,1'-bi-2-naphthol phosphoric acid; TFA = trifluoroacetic acid; and *p*TsOH = *p*-toluenesulfonic acid.

Table 2. Thiol Screening in the Carbonylation of Styrene<sup>a</sup>



<sup>*a*</sup>Reaction conditions: Chamber A: CO generation (max. 2.5 bar): **3** (2.13 mmol, 450 mg), Na<sub>2</sub>CO<sub>3</sub> (3.20 mmol, 339 mg) in DMF (1 mL); Chamber B: styrene (115  $\mu$ L, 1.0 mmol, 1 M solution), Pd(dba)<sub>2</sub> (5.8 mg, 10  $\mu$ mol), L2 (21 mg, 40  $\mu$ mol), DPPA (38 mg, 150  $\mu$ mol), RSH (1.3 mmol), 790  $\mu$ L CH<sub>2</sub>Cl<sub>2</sub>, RT, 14 h. <sup>*b*</sup>Isolated yields. <sup>*c*</sup>Linear thioether.

protected cysteine was employed as a substrate (Table 2, entry 5). As expected, a significantly reduced activity of the catalyst system was observed when a secondary thiol was used (Table 2, entry 6). Interestingly, thiophenol led to the formation of the desired thioester product **2ag**, but also the linear ether was observed (Table 2, entry 8). In general, arylthiols have a lower bond dissociation energy (S–H) than alkanethiols, resulting in more facile formation of thiyl radicals and the hydrothiolation side reaction. This side reaction could be initiated by molecule-assisted electron transfer.<sup>27</sup> However, this result contradicts our previously described system for the alkoxycarbonylation of

olefins, since in this case the ester was not formed when phenol was employed. We previously reasoned that a  $\beta$ -hydride elimination of a coordinated alcohol molecule is necessary to form the catalytically active palladium hydride species.<sup>28</sup> This disparity leads us to the assumption that the catalyst activation mechanism of thiocarbonylation differs from the alkoxy-carbonylation, or that more than one pathway for the activation exists.

Furthermore, the reactivity of various alkenes was investigated, starting with the examination of styrene derivatives employing heptanethiol as the nucleophile (Table 3). In

| Table 3.  | Thiocarbon  | vlation of | Substituted | Styrenes <sup>a</sup> |
|-----------|-------------|------------|-------------|-----------------------|
| 1 4010 01 | 1 mocul von | ,          | ouboulded   | otyrenes              |

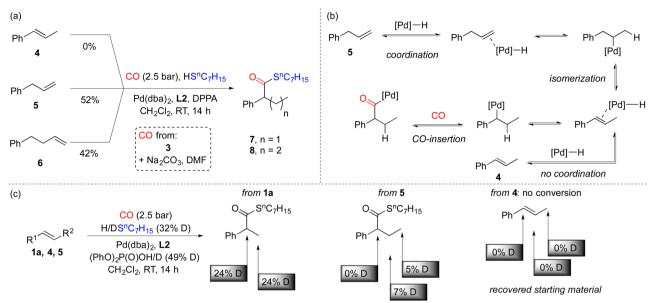
|       |  |         |  | -   |
|-------|--|---------|--|---|
|       | CO (2.5 bar), HS <sup>n</sup> C <sub>7</sub> H <sub>15</sub>                         |         | OSnC <sub>7</sub> H <sub>15</sub>                | CO from:  |
| Ar 🦄  | Pd(dba) <sub>2</sub> , DPPA, <b>L2</b><br>CH <sub>2</sub> Cl <sub>2</sub> , RT, 14 h |         | Ar   | <b>3</b><br>+ Na <sub>2</sub> CO <sub>3</sub> , DMF |
| 1a-u  |  |         | 2aa-2ua  | ·   |
| entry | educt  | product | Ar   | yield (%) <sup>b</sup>                              |
| 1     | 1a   | 2aa     | C <sub>6</sub> H <sub>5</sub>                    | 95  |
| 2     | 1b   | 2ba     | 2-Me-C <sub>6</sub> H <sub>4</sub>               | 89  |
| 3     | 1c   | 2ca     | 2-OMe-C <sub>6</sub> H <sub>4</sub>              | 97  |
| 4     | 1d   | 2da     | 2-OH-C <sub>6</sub> H <sub>4</sub>               | 55 <sup>c</sup>                                     |
| 5     | 1e   | 2ea     | 2-OAc-C <sub>6</sub> H <sub>4</sub>              | 49  |
| 6     | 1f   | 2fa     | $2-CF_3-C_6H_4$                                  | 0   |
| 7     | 1g   | 2ga     | 3-Me-C <sub>6</sub> H <sub>4</sub>               | 99  |
| 8     | 1h   | 2ha     | 3-OMe-C <sub>6</sub> H <sub>4</sub>              | 90  |
| 9     | 1i   | 2ia     | 4-Me-C <sub>6</sub> H <sub>4</sub>               | 99  |
| 10    | 1j   | 2ja     | 4-OMe-C <sub>6</sub> H <sub>4</sub>              | 99  |
| 11    | 1k   | 2ka     | 4-OAc-C <sub>6</sub> H <sub>4</sub>              | 93  |
| 12    | 11   | 2la     | $4-CF_{3}-C_{6}H_{4}$                            | 50  |
| 13    | 1m   | 2ma     | $4-Ph-C_6H_4$                                    | 86  |
| 14    | 1n   | 2na     | 4- <sup>t</sup> Bu-C <sub>6</sub> H <sub>4</sub> | 95  |
| 15    | 10   | 20a     | 4-OH-C <sub>6</sub> H <sub>4</sub>               | 49  |
| 16    | 1p   | 2pa     | $4-NH_2-C_6H_4$                                  | 0   |
| 17    | 1q   | 2qa     | $4 - NO_2 - C_6 H_4$                             | 0   |
| 18    | 1r   | 2ra     | $4-F-C_6H_4$                                     | 91  |
| 19    | 1s   | 2sa     | $4-Cl-C_6H_4$                                    | 81  |
| 20    | 1t   | 2ta     | $4-Br-C_6H_4$                                    | 72  |
| 21    | 1u   | 2ua     | 6-OMe-naphth-2-                                  | yl 90   |
| a     |  |         |  | (   |

<sup>*a*</sup>Reaction conditions: Chamber A: CO generation (max. 2.5 bar): **3** (2.13 mmol, 450 mg), Na<sub>2</sub>CO<sub>3</sub> (3.20 mmol, 339 mg) in DMF (1 mL); Chamber B: vinyl arenes (1.0 mmol), Pd(dba)<sub>2</sub> (5.8 mg, 10  $\mu$ mol), L2 (21 mg, 40  $\mu$ mol), DPPA (38 mg, 150  $\mu$ mol), HeptSH (210  $\mu$ L, 177 mg, 1.3 mmol), 790  $\mu$ L CH<sub>2</sub>Cl<sub>2</sub>, RT, 14 h. <sup>*b*</sup>Isolated yields. <sup>*c*</sup>The lactone was obtained.

general, *ortho*-substituted styrenes (Table 3, entries 2–6) provided lower yields than the corresponding *meta-* and *para*-substituted derivatives (Table 3, entries 7–12), but most impressively with no breakdown in regioselectivity as was observed in the alkoxycarbonylation. Notably, thiocarbonylation of 1d did not furnish the thioester, but rather the five-membered lactone 2da, which was already observed in the alkoxycarbonylation reaction.<sup>17</sup> We were able to increase the yield with the new catalytic system for the desired lactone from 16% to 55%.

Sterically more demanding groups, such as phenyl or *t*Bu groups (Table 3, entries 13 and 14), were tolerated in the *para*-position, showing excellent yields. An electronic effect on the reactivity was observed with the electron-withdrawing  $CF_3$  group in the *para*-position, which decreased the yield to 50% (Table 3, entry 12), whereas no activity was observed with the



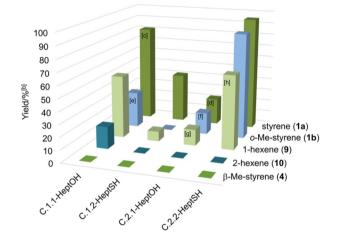


<sup>*a*</sup>(a) Thiocarbonylations of 4–6. Reaction conditions: Chamber A: CO generation (max. 2.5 bar): **3** (2.13 mmol, 450 mg), Na<sub>2</sub>CO<sub>3</sub> (3.20 mmol, 339 mg) in DMF (1 mL); Chamber B: olefin (1.0 mmol), Pd(dba)<sub>2</sub> (5.8 mg, 10  $\mu$ mol), L**2** (21 mg, 40  $\mu$ mol), DPPA (38 mg, 150  $\mu$ mol), HeptSH (210  $\mu$ L, 177 mg, 1.3 mmol), 790  $\mu$ L CH<sub>2</sub>Cl<sub>2</sub>, RT, 14 h. Isolated yields. (b) Plausible explanation of the results. (c) Deuteration experiments.

 $CF_3$  group in the *ortho*-position (Table 3, entry 6) and in the presence of a nitro group (Table 3, entry 17). Basic substituents, such as the amino group, were not tolerated by the catalytic system (Table 3, entry 16). Moreover, an interesting trend for halides in the *para*-position was established (Table 3, entries 18–20). The yields decreased significantly from fluoro to chloro to bromo substitution, which might be explained by the fact that competitive oxidative addition to palladium becomes more likely along this row. The vinyl-naphthalene **1u** delivered the corresponding branched ester **2ua**, which could be transformed to *rac*-Naproxen in an additional simple hydrolysis.

Afterward, further alkenes were tested (Scheme 3a). Surprisingly, the internal alkene 4 did not undergo any carbonylation reaction, whereas the terminal nonconjugated alkenes 5 and 6 generated exclusively the branched products 7 and 8 in moderate yields. A possible explanation might be that a direct carbonylation in the benzylic position of 4 is not possible due to steric hindrance, but a terminal insertion of substrates 5 and 6, followed by an isomerization, is conceivable (Scheme 3b). A deuteration experiment using partially deuterated thiol and acid revealed that the insertion of the Pd catalyst is already the limiting factor for the carbonylation of 4, as no deuterium was incorporated in the recovered starting material (Scheme 3c and Supporting Information). On the other hand, deuterium was found in  $\beta$ - and  $\gamma$ -positions of product 7. In comparison, when using styrene, 24% deuterium was determined on both carbon atoms. In summary, a limitation of the catalytic system seems to be substitution in the  $\alpha$ - or  $\beta$ -position of styrene (see Supporting Information for more examples).

In addition, a comparison between alkoxy- and thiocarbonylation was conducted, since several results suggested different behaviors of the two systems (Figure 1). Therefore, selected substrates were tested under either typical alkoxy (C.1.x) or thio conditions (C.2.x), and the nucleophile was varied (C.x.1 = HeptOH; C.x.2 = HeptSH), as well. In summary, the best yields were observed under thio conditions using HeptSH as a



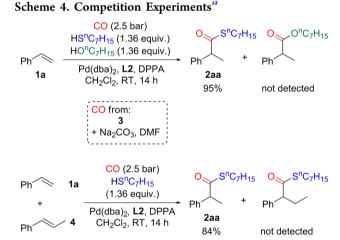
**Figure 1.** Comparison between alkoxy- and thiocarbonylation. "Reaction conditions: Chamber A: CO generation (max. 2.5 bar): **3** (2.13 mmol, 450 mg), Na<sub>2</sub>CO<sub>3</sub> (3.20 mmol, 339 mg) in DMF (1 mL); Chamber B: C.1.1 and C.1.2 (alkoxy conditions), olefin (1.0 mmol), Pd(dba)<sub>2</sub> (5.8 mg, 10  $\mu$ mol), L1 (16 mg, 40  $\mu$ mol), BNPA (52 mg, 150  $\mu$ mol), x  $\mu$ L HeptOH (280  $\mu$ L, 232 mg, 2.0 mmol)/x  $\mu$ L HeptSH (315  $\mu$ L, 265 mg, 2.0 mmol), 1000 – x  $\mu$ L CH<sub>2</sub>Cl<sub>2</sub>, RT, 14 h; C.2.1 and C.2.2 (thio conditions), olefin (1.0 mmol), Pd(dba)<sub>2</sub> (5.8 mg, 10  $\mu$ mol), L2 (21 mg, 40  $\mu$ mol), DPPA (38 mg, 150  $\mu$ mol), x  $\mu$ L HeptSH (210  $\mu$ L, 177 mg, 1.3 mmol)/x  $\mu$ L HeptOH (190  $\mu$ L,156 mg, 1.3 mmol), 1000 – x  $\mu$ L CH<sub>2</sub>Cl<sub>2</sub>, RT, 14 h. <sup>b</sup>Isolated yields. <sup>b</sup>/l = 94/6. <sup>b</sup>/l = 25/75. <sup>f</sup>/b/l = 69/31. <sup>g</sup>/b1/b2/l = 17/44/39. <sup>h</sup>/b1/b2/l = 22/43/35 (see Supporting Information).

nucleophile. One can conclude that the two different reaction conditions are closely related to the corresponding nucleophile. Whereas, for the carbonylation of 1a under alkoxy conditions with HeptOH (C.1.1) as well as under thio conditions with HeptSH (C.2.2), high to excellent yields were generated, there was a significant breakdown in reactivity when using alkoxy conditions with HeptSH (C.1.2) or thio conditions with

## Journal of the American Chemical Society

HeptOH (C.2.1). A similar situation was observed when using the sterically demanding 1b as a substrate. Nevertheless, in all different combinations of nucleophile and reaction conditions, no product formation was observed for 4. Additionally, all reactions using HeptSH and a styrene derivative proceeded in a completely regioselective fashion, whereas also the linear product was observed for all reactions with HeptOH. In order to figure out if this concept can also be transferred to aliphatic olefins, 1-hexene (9) and 2-hexene (10) were investigated. Whereas 10 can only be carbonylated under alkoxy conditions (C.1.1), generating exclusively the linear product. 9 showed moderate vields for C.1.1 and C.2.2 and low yields for C.1.2 and C.2.1. In the carbonylation of 9 under thiocarbonylation conditions, an isomerization took place, followed by unselective carbonylation of each carbon atom. Under alkoxy conditions, only the terminal position was functionalized, which is a known regioselectivity for the ligand L1.

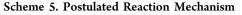
Finally, two competition experiments were performed (Scheme 4). Interestingly, the carbonylation of styrene under

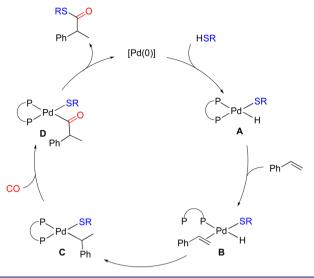


<sup>a</sup>Reaction conditions: Chamber A: CO generation (max. 2.5 bar): **3** (2.13 mmol, 450 mg), Na<sub>2</sub>CO<sub>3</sub> (3.20 mmol, 339 mg) in DMF (1 mL); Chamber B: styrene (115  $\mu$ L, 1.0 mmol, 1 M solution), Pd(dba)<sub>2</sub> (5.8 mg, 10  $\mu$ mol), L2 (21 mg, 40  $\mu$ mol), DPPA (38 mg, 150  $\mu$ mol), HeptSH (210  $\mu$ L, 177 mg, 1.3 mmol), HeptOH (190  $\mu$ L, 156 mg, 1.3 mmol) or alkene **4** (130  $\mu$ L, 1.0 mmol), 790  $\mu$ L CH<sub>2</sub>Cl<sub>2</sub>, RT, 14 h. Yields were determined by quant. NMR spectroscopy.

thiocarbonylation conditions by adding both O- and Snucleophiles generated exclusively thioester **2aa**, with no loss in activity (95%). In a thiocarbonylation of a 1:1 mixture of styrene (**1a**) and the unreactive  $\beta$ -methylstyrene (**4**), only a slight decrease in the yield of the carbonylation product of styrene was observed. This shows that the catalyst is not inhibited by alkene **4**.

The obtained results, especially the excellent regioselectivity and reactivity of sterically hindered *ortho*-substituted styrenes, suggest a different mechanism compared to the known alkoxycarbonylation reaction using ligand L1. The main difference might arise from the better coordinating ability of the thiol, which would influence the reactivity of the complex by its donor properties. Our postulated catalytic cycle is based on the accepted hydride mechanism for the carbonylation reaction, with the difference that the thiol acts as a ligand (Scheme 5). The catalytically active species A is formed from the Pd(0) precursor by oxidative addition of the thiol and a





ligand exchange. Coordination of the alkene is enabled by a transitory de-coordination of one phosphorus atom to give **B**. Insertion of the alkene into the Pd–H bond furnishes complex **C**, which undergoes a CO coordination and insertion. The resulting acyl complex **D** is converted to the product and hydride **A** in reductive elimination/oxidative addition steps. The Brønsted acid additive might play a role in the oxidative addition of the thiol and in the activation of the acyl species.

## CONCLUSION

In summary, we developed the first chemoselective thiocarbonylation of vinyl arenes, which proceeds under mild reaction conditions and in a highly regioselective fashion. The devised catalytic system tolerates a wide variety of functional groups for the thiocarbonylation of substituted styrenes, generating exclusively the branched products, even for sterically demanding groups in the *ortho*-position. Interestingly, the system is also selective for terminal double bonds, whereas internal ones are not carbonylated. This property could be used in the transformation of compounds containing several double bonds. Comparative investigations of the thio- and the alkoxycarbonylations show that a different mechanism might be operating in the thiocarbonylation, which can result in new applications. A more detailed study is ongoing.

## ASSOCIATED CONTENT

#### Supporting Information

The Supporting Information is available free of charge on the ACS Publications website at DOI: 10.1021/jacs.6b11020.

Detailed experimental procedures, along with spectroscopic and analytical data (PDF)

## AUTHOR INFORMATION

## **Corresponding Author**

\*ivana.fleischer@chemie.uni-regensburg.de

# ORCID

Ivana Fleischer: 0000-0002-2609-6536

## Notes

The authors declare no competing financial interest.

## ACKNOWLEDGMENTS

We are grateful to the Fonds der Chemischen Industrie (Liebig fellowship, I.F.; Ph.D. fellowship, V.H.) and the University of Regensburg for financial support.

## REFERENCES

(1) (a) Nelson, D. L.; Cox, M. M. Lehninger Principles of biochemistry; Palgrave Macmillan: New York, 2004. (b) Staunton, J.; Weissman, K. J. Nat. Prod. Rep. **2001**, *18*, 380–416.

(2) Os'kina, I. A.; Vlasov, V. M. Russ. J. Org. Chem. 2009, 45, 523-527.

(3) Burhardt, M. N.; Taaning, R. H.; Skrydstrup, T. Org. Lett. 2013, 15, 948–951.

(4) (a) Miyazaki, T.; Han-ya, Y.; Tokuyama, H.; Fukuyama, T. Synlett
2004, 3, 477-480. (b) Tokuyama, H.; Yokoshima, S.; Yamashita, T.; Lin, S.-C.; Li, L.; Fukuyama, T. J. Braz. Chem. Soc. 1998, 9, 381-387.
(5) (a) Tokuyama, H.; Yokoshima, S.; Yamashita, T.; Fukuyama, T. Tetrahedron Lett. 1998, 39, 3189-3192. (b) Liebeskind, L. S.; Srogl, J.
J. Am. Chem. Soc. 2000, 122, 11260-11261. (c) Fausett, B. W.; Liebeskind, L. S. J. Org. Chem. 2005, 70, 4851-4853. (d) Prokopcová, H.; Kappe, C. O. Angew. Chem., Int. Ed. 2009, 48, 2276-2286.
(e) Kobayashi, H.; Eickhoff, J. A.; Zakarian, A. J. Org. Chem. 2015, 80, 9989-9999. (f) Wittenberg, R.; Srogl, J.; Egi, M.; Liebeskind, L. S. Org. Lett. 2003, 5, 3033-3035. (g) Villalobos, J. M.; Srogl, J.; Liebeskind, L. S. J. Am. Chem. Soc. 2007, 129, 15734-15735. (h) Sun, F.; Li, M.; He, C.; Wang, B.; Li, B.; Sui, X.; Gu, Z. J. Am. Chem. Soc. 2016, 138, 7456-7459.

(6) Kazemi, M.; Shiri, L. J. Sulfur Chem. 2015, 36, 613-623.

(7) Yi, C.-L.; Huang, Y.-T.; Lee, C.-F. Green Chem. 2013, 15, 2476–2484.

(8) (a) Cao, H.; McNamee, L.; Alper, H. J. Org. Chem. 2008, 73, 3530–3534.
(b) Burhardt, M. N.; Ahlburg, A.; Skrydstrup, T. J. Org. Chem. 2014, 79, 11830–11840.
(c) Hu, Y.; Liu, J.; Lü, Z.; Luo, X.; Zhang, H.; Lan, Y.; Lei, A. J. Am. Chem. Soc. 2010, 132, 3153–3158.
(9) (a) Xiao, W.-J.; Vasapollo, G.; Alper, H. J. Org. Chem. 2000, 65, 4138–4144.
(b) Xiao, W.-J.; Alper, H. J. Org. Chem. 2001, 66, 6229–6233.

(10) Xiao, W.-J.; Alper, H. J. Org. Chem. 1998, 63, 7939-7944.

(11) Xiao, W.-J.; Vasapollo, G.; Alper, H. J. Org. Chem. 1998, 63, 2609-2612.

(12) Li, C.-F.; Xiao, W.-J.; Alper, H. J. Org. Chem. 2009, 74, 888-890.

(13) Drent, E. G.B. Patent 2246130A, 1990.

(14) Foley, P. U.S. Patent 4422977, 1983.

(15) (a) Dubois, M. R. Chem. Rev. 1989, 89, 1-9. (b) Hegedus, L. L.;
McCabe, R. W. Catalyst Poisoning; Marcel Dekker: New York, 1984.
(16) (a) Fernández-Rodríguez, M. A.; Shen, Q.; Hartwig, J. F. J. Am.

Chem. Soc. 2006, 128, 2180–2181. (b) Xu, H.-J.; Zhao, Y.-Q.; Feng,

T.; Feng, Y.-S. J. Org. Chem. 2012, 77, 2878-2884.

(17) Gehrtz, P. H.; Hirschbeck, V.; Fleischer, I. Chem. Commun. 2015, 51, 12574–12577.

(18) (a) de la Fuente, V.; Waugh, M.; Eastham, G. R.; Iggo, J. A.; Castillon, S.; Claver, C. Chem. - Eur. J. 2010, 16, 6919–6932.
(b) Jimenez Rodriguez, C.; Foster, D. F.; Eastham, G. R.; Cole-Hamilton, D. J. Chem. Commun. 2004, 1720–1721. (c) Clegg, W.; Eastham, G. R.; Elsegood, M. R. J.; Tooze, R. P.; Wang, X. L.; Whiston, K. Chem. Commun. 1999, 1877–1878. (d) Fuchikami, T.; Ohishi, K.; Ojima, I. J. Org. Chem. 1983, 48, 3803–3807. (e) Guiu, E.; Caporali, M.; Muñoz, B.; Müller, C.; Lutz, M.; Spek, A. L.; Claver, C.; van Leeuwen, P. W. N. M. Organometallics 2006, 25, 3102–3104.
(f) Bianchini, C.; Meli, A.; Oberhauser, W.; Zuideveld, M. A.; Freixa, Z.; Kamer, P. C. J.; Spek, A. L.; Gusev, O. V.; Kal'sin, A. M. Organometallics 2003, 22, 2409–2421.

(19) (a) Hermange, P.; Lindhardt, A. T.; Taaning, R. H.; Bjerglund, K.; Lupp, D.; Skrydstrup, T. J. Am. Chem. Soc. 2011, 133, 6061.
(b) Neumann, K. T.; Klimczyk, S.; Burhardt, M. N.; Bang-Andersen, B.; Skrydstrup, T.; Lindhardt, A. T. ACS Catal. 2016, 6, 4710–4714.

(20) Castarlenas, R.; Di Giuseppe, A.; Pérez-Torrente, J. J.; Oro, L. A. Angew. Chem., Int. Ed. 2013, 52, 211–222.

(21) Holzapfel, C.; Bredenkamp, T. ChemCatChem 2015, 7, 2598-2606.

(22) (a) Fanjul, T.; Eastham, G.; Floure, J.; Forrest, S. J. K.; Haddow, M. F.; Hamilton, A.; Pringle, P. G.; Orpen, A. G.; Waugh, M. Dalton Trans. 2013, 42, 100–115. (b) Fanjul, T.; Eastham, G.; Fey, N.; Hamilton, A.; Orpen, A. G.; Pringle, P. G.; Waugh, M. Organometallics 2010, 29, 2292–2305. (c) Fanjul, T.; Eastham, G.; Haddow, M. F.; Hamilton, A.; Pringle, P. G.; Orpen, A. G.; Turner, T. P. W.; Waugh, M. Catal. Sci. Technol. 2012, 2, 937–950.

(23) Butler, I. R.; Cullen, W. R.; Kim, T. J.; Rettig, S. J.; Trotter, J. Organometallics 1985, 4, 972–980.

(24) Christl, J. T.; Roesle, P.; Stempfle, F.; Wucher, P.; Göttker-Schnetmann, I.; Müller, G.; Mecking, S. *Chem. - Eur. J.* **2013**, *19*, 17131–17140.

(25) Li, H.; Dong, K.; Neumann, H.; Beller, M. Angew. Chem., Int. Ed. 2015, 54, 10239–10243.

(26) (a) Ueda, T.; Konishi, H.; Manabe, K. Org. Lett. 2013, 15, 5370–5373. (b) Ueda, T.; Konishi, H.; Manabe, K. Angew. Chem., Int. Ed. 2013, 52, 8611–8615.

(27) Biermann, U.; Butte, W.; Koch, R.; Fokou, P. A.; Türünç, O.;
Meier, M. A. R.; Metzger, J. O. *Chem. - Eur. J.* 2012, *18*, 8201–8207.
(28) Eastham, G. R.; Tooze, R. P.; Heaton, B. T.; Iggo, J. A.;

Whyman, R.; Zacchini, S. Chem. Commun. 2000, 609-610.